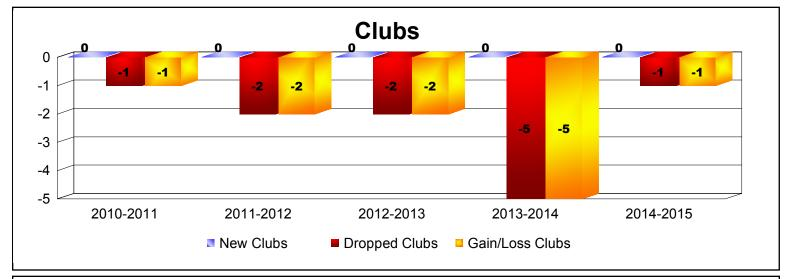
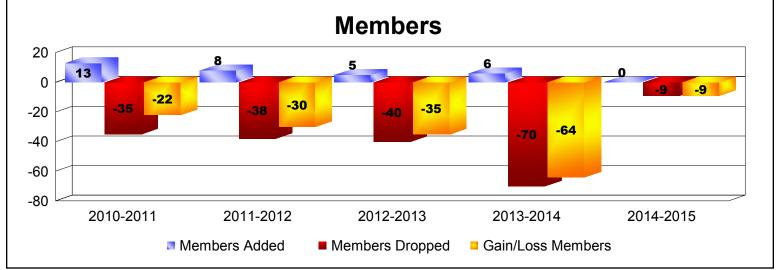
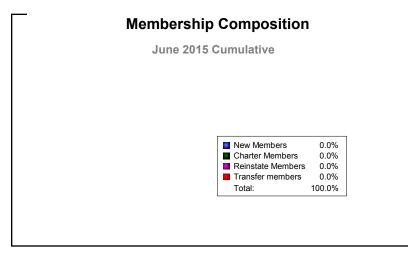
Disbanded DistrictsAs of June 2015 Cumulative

Year	New Clubs	Dropped Clubs	Gain/ Loss Clubs	New Members	Charter Members	Reinstate Members	Transfer Members	Total Member Added	Total Members Dropped	Gain/ Loss Members
2010-2011	0	-1	-1	11	0	2	0	13	-35	-22
2011-2012	0	-2	-2	7	0	1	0	8	-38	-30
2012-2013	0	-2	-2	4	0	1	0	5	-40	-35
2013-2014	0	-5	-5	3	0	2	1	6	-70	-64
2014-2015	0	-1	-1	0	0	0	0	0	-9	-9
Average	0	-2	-2	5	0	1	0	6	-38	-32









MBR0065 Page 1 of 1 7/23/2015 9:10:22AM